


Winter Flounder Specifications



February 5, 2019

Current Mgmt. Measures



Stock	Sector	Trip Limit	Size Limit	Season	Gear
GOM	Com	500 lbs	12"	Maintain closures	Min 6.5" square or diamond mesh
	Rec	8 fish	12"	NA	
SNE/MA	Com	50 lbs	12"	Maintain closures	Min 6.5" square or diamond mesh
	Rec	2 fish	12"	March 1 – December 31	

Measures Board Can Adjust



Under Addendum III, the Board can adjust the following measures through Board action

Commercial Measures

- Size Limit
- Season
- Area Closures
- Trip Limit
- Trigger Trip Limit

Recreational Measures

- Size Limit
- Bag Limit
- Season

FY17 GOM Catch Estimates



		FY17 ACL (mt)	FY17 Total Catch (mt)	FY17 % Caught
	Total	776	308.1	39.7%
	Sector	607	110	18.3%
GOM	Common Pool	32	2.8	8.9%
	State Waters Sub- Component	122	185.3	151.9%

FY17 GOM Catch Estimates



		FY17 ACL (mt)	FY17 Total Catch (mt)	FY17 % Caught
	Total	776	308.1	39.7%
	Sector	607	110	18.3%
GOM	Common Pool	32	2.8	8.9%
	State Waters Sub- Component	122	185.3	151.9%

Note: 2018-2020 total ACL is 428 mt and the state waters sub-component is 67 mt.

FY17 SNE/MA Catch Estimates



SNE/ MA		FY17 ACL (mt)	FY17 Total Catch (mt)	FY17 % Caught
	Total	749	550.5	73.5%
	Sector	515	372	72.2%
	Common Pool	70	37.2	53%
	State Waters Sub- Component	70	23.2	33.2%


Note: 2018-2020 total ACL is 700 mt and the state waters sub-component is 73 mt.



Questions



Winter Flounder 2019 FMP Review



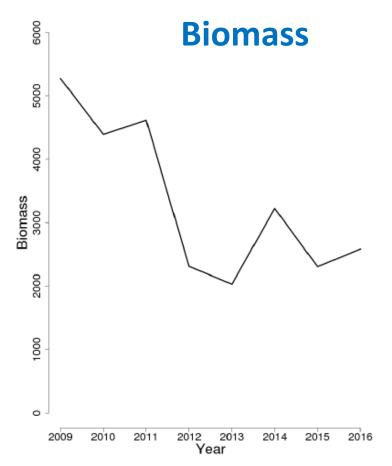
February 5, 2019

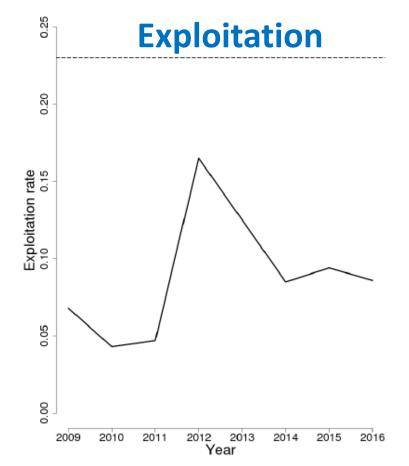
Status of Stocks - GOM



2017 Operational Stock Assessments

- >Stock biomass status unknown
- Overfishing is not occurring



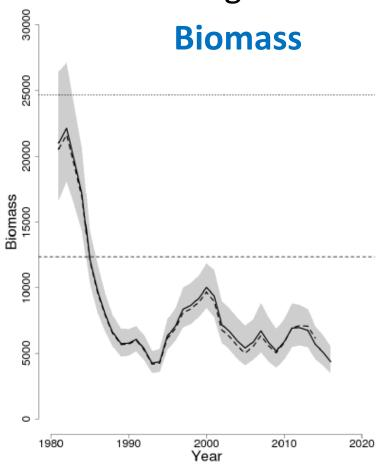


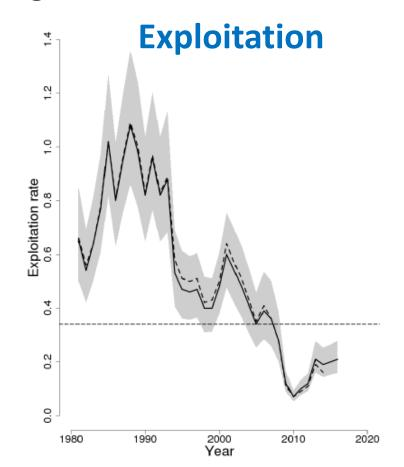
Status of Stocks - SNE/MA



2017 Operational Stock Assessments

- Stock is overfished
- Overfishing is not occurring

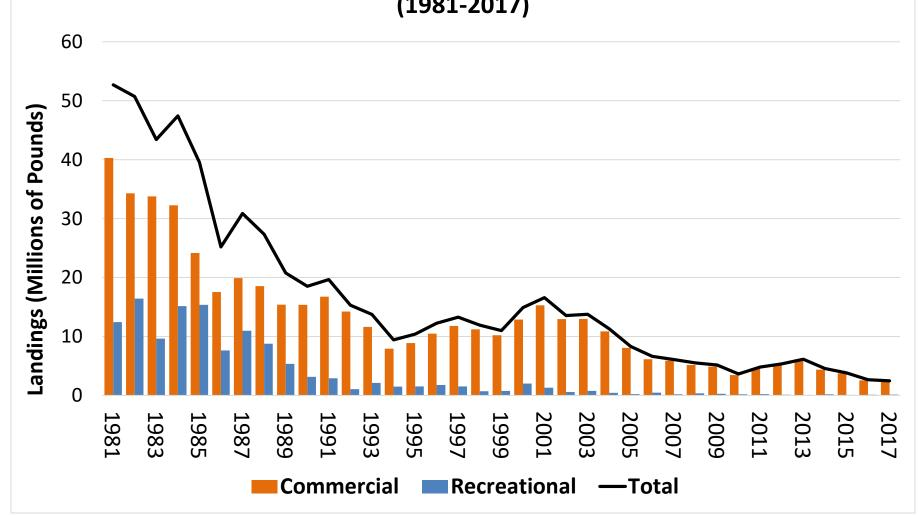




Status of Fishery







Status of Management



Stock	Sector	Trip Limit	Size Limit	Season
GOM	Com	500 lbs	12"	Maintain closures
	Rec	8 fish	12"	NA
SNE/MA	Com	50 lbs	12"	Maintain closures
	Rec	2 fish	12"	March 1 – December 31

Amendment 1
Addendum I
Addendum II
Board Action on February 2014

Monitoring & Research



Plan-specific requirements:

- ➤ Annual juvenile recruitment survey
 - ✓ MA, NY, and RI
- ➤ Annual Spawning stock biomass survey
 - ✓ MA, RI, CT, and NJ



© UMass

State Compliance



- ✓ States' management programs are consistent with the FMP
- ✓ There were no requests for *de minimis* status
- ✓ PRT recommends the Board "approve the 2019 FMP Review and state compliance reports"