

## ISFMP Policy Board Directive to the Summer Flounder, Scup, and Black Sea Bass Board for Changes to Section 3.1.1 of Addendum XXXIII

### Addendum XXXIII

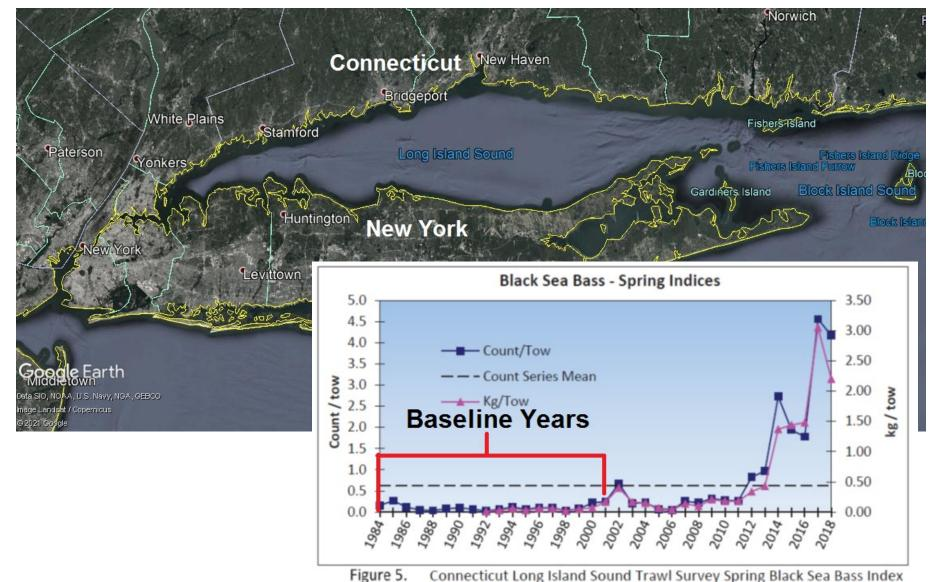
- Ad XXXIII was approved February 2021 by the Board and Council
- New York appealed the allocation decisions in Addendum XXXIII
- The ISFMP Policy Board:
  - Reviewed the NY Appeal
  - Found the appeal justified
  - Directed the Summer Flounder, Scup and Black Sea
    Bass Board to take corrective action

#### Long Island Sound and the Original Allocations Established by Amendment 13

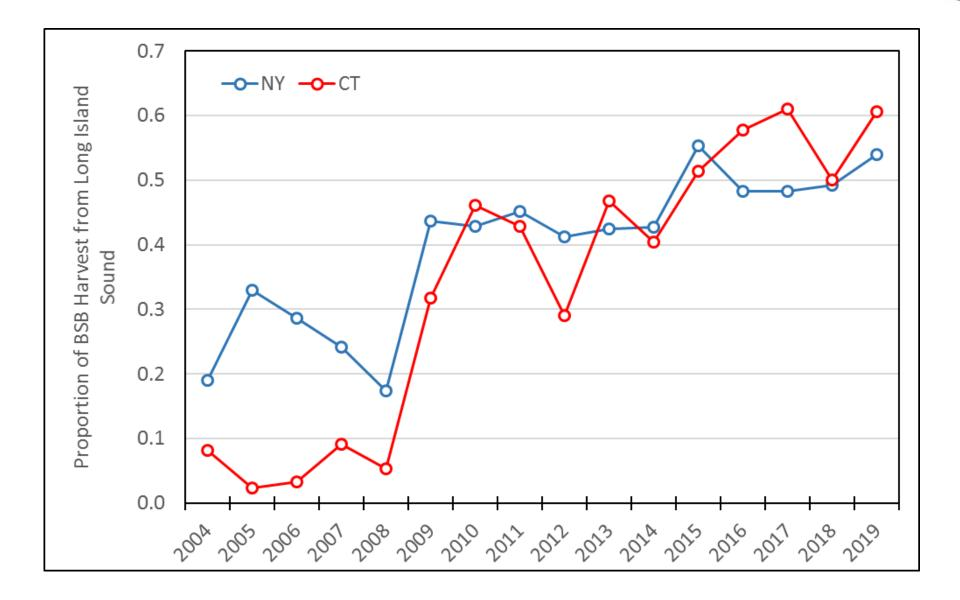
	Black Sea Bass						
	0-3 miles	3-200 miles	Total	%			
	('000 lbs)	('000 lbs)	('000 lbs)	EEZ			
ME	NA	NA					
NH	NA	NA					
MA	571	3	574	0.5			
RI	65	111	176	63.1			
CT	2	12	14	85.7			
NY	82	127	209	60.8			
NJ	8	493	501	98.4			
DE	NA	NA					
MD	78	407	485	83.9			
VA	2	738	740	99.7			
NC	26	564	590	95.6			
Total	834	2455	3289	74.6			



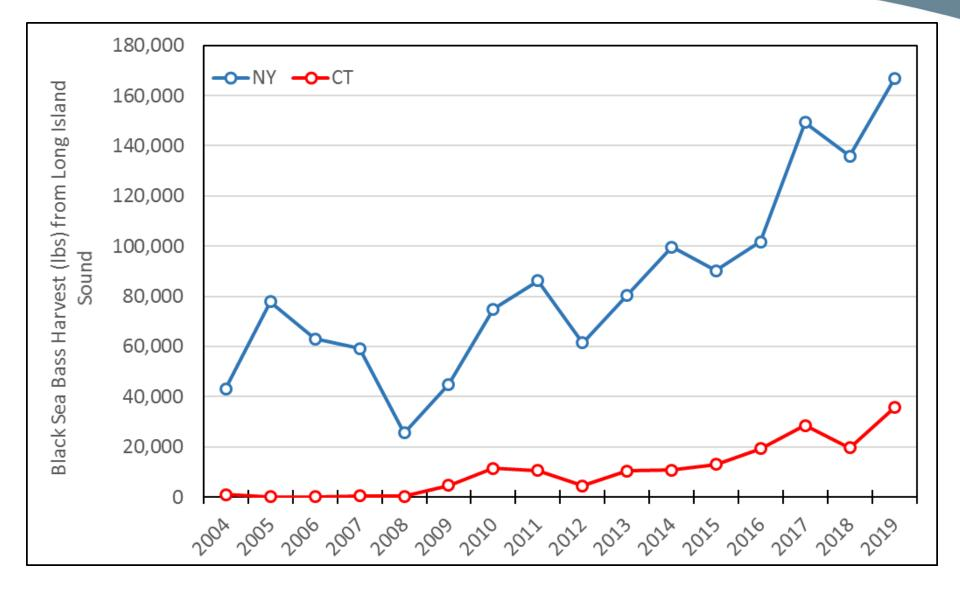
#### Long Island Sound: Shared State Waters and Shared Abundance



Long Island Sound Black Sea Bass Harvest as a Proportion of the Each State's Total Annual Black Sea Bass Harvest



#### **Commercial Black Sea Bass Harvest from LIS**



## **ISFMP Policy Board Direction**



- Addresses impacts to New York's baseline in a manner comparable to the consideration given CT for the expansion of black sea bass into LIS
- 2. Increase NY's baseline quota up to 2%
- 3. Do not decrease Connecticut baseline allocation
- 4. Do not change the % of quota redistributed according to regional biomass.

## **Current Ad XXXIII Allocations**



State	Approved Addendum XXXIII Baseline Allocations	Approved Addendum XXXIII Allocations with Regional Component		
ME	0.25%	0.40%		
NH	0.25%	0.40%		
MA	12.77%	15.71%		
RI	10.81%	13.29%		
СТ	3.00%	3.69%		
NY	7.00%	8.61%		
NJ - N	9.83%	20.11%		
NJ - S	9.83%	20.11%		
DE	5.00%	4.08%		
MD	10.81%	8.83%		
VA	19.65%	16.05%		
NC	10.81%	8.83%		
Total	100%	100.00%		

### Increase NY Baseline by 2%



State	Addendum XXXIII Approved Baseline Allocations	New Baseline Allocations	Difference for New Baseline	Resulting 2022 Allocation		
ME	0.25%	0.25%	0.00%	0.40%		
NH	0.25%	0.25%	0.00%	0.40%		
MA	12.77%	12.47%	-0.30%	15.17%		
RI	10.81%	10.55%	-0.26%	12.84%		
СТ	3.00%	3.00%	0.00%	3.65%		
NY	7.00%	9.00%	2.00%	10.95%		
NJ - N	<b>NJ - N</b> 9.83%		-0.23%	10 5 20/		
NJ - S	9.83%	9.59%	-0.23%	19.52%		
DE	5.00%	5.00%	0.00%	4.09%		
MD	10.81%	10.55%	-0.26%	8.64%		
VA	19.65%	19.19%	-0.47%	15.70%		
NC	10.81%	10.55%	-0.26%	8.64%		
Total	100%	100%	0%	100.00%		

### **Questions?**

PIES COMM



### Increase NY Baseline by 1%



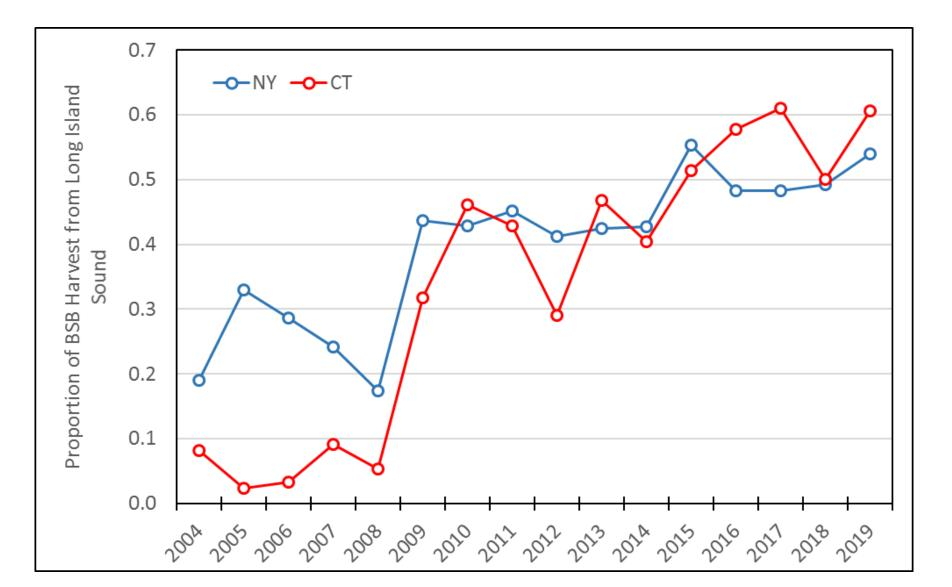
State	Addendum XXXIII Approved Baseline Allocations	New Baseline Allocations	Difference for New Baseline	Resulting 2022 Allocation	
ME	0.25%	0.25%	0.00%	0.40%	
NH	0.25%	0.25%	0.00%	0.40%	
MA	12.77%	12.62%	-0.15%	15.44%	
RI	10.81%	.81% 10.68%		13.06%	
СТ	3.00%	00% 3.00%		3.67%	
NY	7.00%	8.00%	1.00%	9.79%	
NJ - N	9.83%	9.71%	-0.12%	19.81%	
NJ - S	9.83%	9.71% -0.12%		19.01%	
DE	5.00%	5.00%	0.00%	4.09%	
MD	10.81%	10.68%	-0.13%	8.73%	
VA	19.65%	19.42%	-0.23%	15.88%	
NC	10.81%	10.68%	-0.13%	8.73%	
Total	Total 100% 100%		0%	100.00%	

# Increase NY Baseline by 1.25%

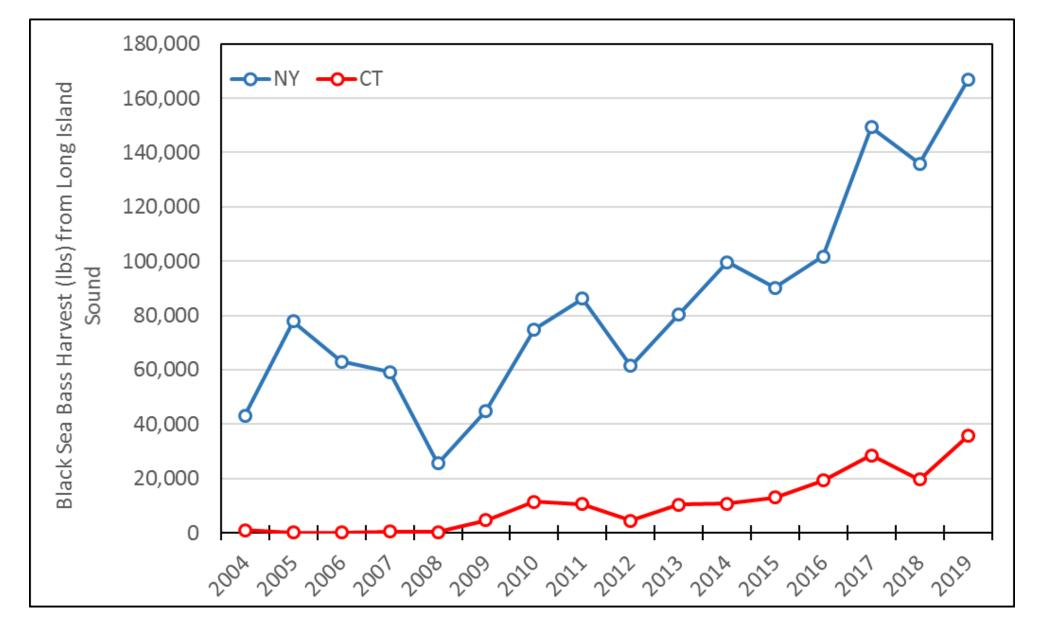


State	Addendum XXXIII Approved Baseline Allocations	New Baseline Allocations	Difference for New Baseline	Resulting 2022 Allocation	
ME	0.25%	0.25%	0.00%	0.40%	
NH	0.25%	0.25%	0.00%	0.40%	
MA	12.77%	12.58%	-0.19%	15.37%	
RI	10.81%	10.65%	-0.16%	13.01%	
СТ	3.00%	3.00%	0.00%	3.66%	
NY	7.00%	8.25%	1.25%	10.08%	
NJ - N	9.83%	9.77%	-0.06%	19.74%	
NJ - S	9.83%	9.77%	-0.06%	13.7 470	
DE	5.00%	5.00%	0.00%	4.09%	
MD	10.81%	10.65%	-0.16%	8.71%	
VA	19.65%	19.36%	-0.29%	15.83%	
NC	10.81%	10.65%	-0.16%	8.71%	
Total	100%	100%	0%	100.00%	

## Long Island Sound Black Sea Bass Harvest as a Proportion of the Each State's Total Annual Black Sea Bass Harvest



#### Commercial Black Sea Bass Harvest from LIS



NY Appeal 2022 Allocation Changes From Add. 33 (After Reg. Biomass Distribution 85/15)							
STATE	2% to NY	1.5% to NY	1.25% to NY	1.0% to NY			
ME	0.0%	0.0%	0.00%	0.00%			
NH	0.0%	0.0%	0.00%	0.00%			
MA	-0.5%	-0.4%	-0.34%	-0.27%			
RI	-0.5%	-0.3%	-0.28%	-0.23%			
СТ	0.0%	0.0%	-0.03%	-0.02%			
NY	2.3%	1.8%	1.47%	1.18%			
NJ	NJ -0.6%		-0.37%	-0.30%			
DE	0.0%	0.0%	0.01%	0.01%			
MD	<b>MD</b> -0.2%		-0.12%	-0.10%			
VA	-0.4%	-0.3%	-0.22%	-0.17%			
NC	-0.2%	-0.2%	-0.12%	-0.10%			

1% = 64,700 Pounds Assuming 2022 Commercial Quota = 6.47 Million Pounds

Stata	Amdmt 13	Add. 33		2% to NY		1.5% to NY		1.25% to NY		1.0% to NY	
State		Baseline	2022	Baseline	2022	Baseline	2022	Baseline	2022	Baseline	2022
ME	0.50	0.25%	0.40%	0.25%	0.40%	0.25%	0.40%	0.25%	0.40%	0.25%	0.40%
NH	0.50	0.25%	0.40%	0.25%	0.40%	0.25%	0.40%	0.25%	0.40%	0.25%	0.40%
MA	13.00	12.77%	15.71%	12.47%	15.17%	12.55%	15.31%	12.58%	15.37%	12.62%	15.44%
RI	11.00	10.81%	13.29%	10.55%	12.84%	10.62%	12.95%	10.65%	13.01%	10.68%	13.06%
СТ	1.00	3.00%	3.69%	3.00%	3.65%	3.00%	3.66%	3.00%	3.66%	3.00%	3.67%
NY	7.00	7.00%	8.61%	9.00%	10.95%	8.50%	10.37%	8.25%	10.08%	8.00%	9.79%
NJ	20.00	19.66%	20.11%	19.18%	19.52%	19.30%	19.67%	19.36%	19.74%	19.42%	19.81%
DE	5.00	9.83%	4.08%	5.00%	4.09%	5.00%	4.09%	5.00%	4.09%	5.00%	4.09%
MD	11.00	5.00%	8.83%	10.55%	8.64%	10.62%	8.68%	10.65%	8.71%	10.68%	8.73%
VA	20.00	19.65%	16.05%	19.19%	15.70%	19.30%	15.79%	19.36%	15.83%	19.42%	15.88%
NC	11.00	10.81%	8.83%	10.55%	8.64%	10.62%	8.68%	10.65%	8.71%	10.68%	8.73%