



Working towards healthy, self-sustaining populations for all Atlantic coast fish species or successful restoration well in progress by 2015

Preliminary methodology for calculating allowable harvest levels for Atlantic menhaden

A report from the Atlantic Menhaden Technical Committee

Atlantic Menhaden Management Board February 2012



Overview of task

- ➤ Develop methodology for calculating allowable harvest levels that achieve new fishing mortality reference points
 - ightharpoonup Threshold (F15% MSP = 1.32) in 1 year
 - **Target** (F30% MSP = 0.62) in 1-5 years
- ➤ Include consideration for terminal year uncertainty
- "Prototype" methodology developed
 - Fine-tuning of methodology is planned
 - Results are not final
 - → Need input from Board
 - → Need 2012 stock assessment update results
















Methodology overview

- Projection-based methodology
- > Similar to previous projection exercises
 - Question has been rephrased
- Consistent with previous projection exercises
 - Same input data decisions
 - Ideas for slight modifications
- Probability-based results
 - ❖ Will require decision on acceptable risk level















General methodology

- > Terminal year numbers-at-age from 2009 stock assessment
- Assumptions regarding natural mortality, recruitment, allocation among sectors, etc
- For a range of constant landings scenarios...
 - ❖ Project population size through 2017 (2000 iterations)
 - ❖ For each year, what is probability that selected harvest level produces fishing mortality rate that is below reference point
- > Results are conditional on assumptions







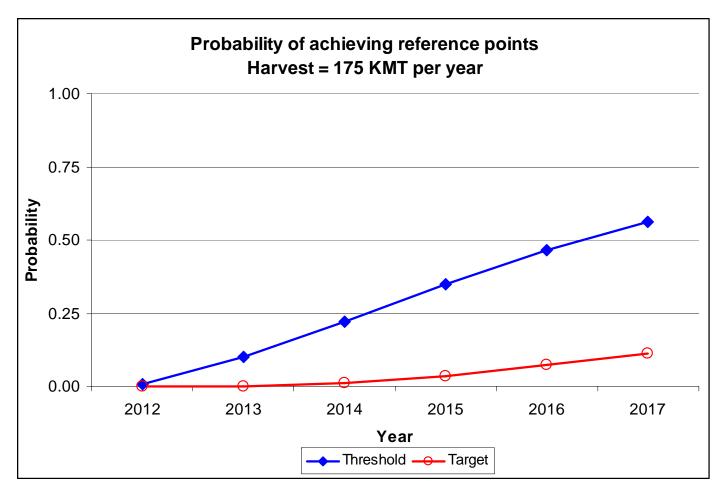








An example









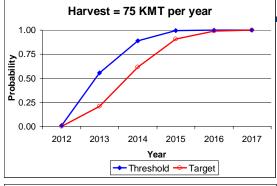


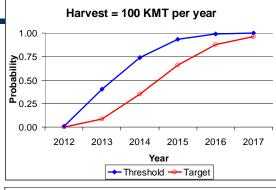


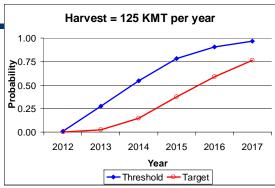


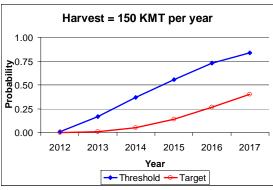


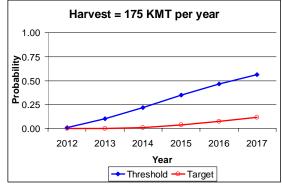
Summary results

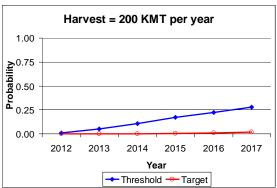


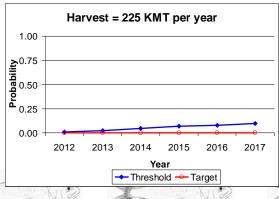




















Moving forward

- Decisions by Management Board
 - ❖ Acceptable level of risk (probability of achieving reference point)
 - ❖ Allocation among sectors (current results assume 75:25)
- ➤ Actions by Technical Committee
 - ❖ Investigate "fine tuning" ideas
 - ❖ Complete 2012 stock assessment update
 - ❖ Incorporate decisions by Board
 - * Run final calculations















Fine tuning ideas

- \triangleright Constant F \rightarrow produces distribution of harvest level that achieves reference point
- ➤ Link juvenile index and recruitment numbers
- ➤ Investigate S:R function
- ➤ Bootstrap results from assessment as starting values

















Working towards healthy, self-sustaining populations for all Atlantic coast fish species or successful restoration well in progress by 2015

Draft Public Information Document of Amendment 2 to the ISFMP for Atlantic Menhaden

Atlantic Menhaden Management Board February 8, 2012



Timeline

- Feb 2012 Board review PID for public comment
- > Spring 2012 Public Comment/Hearing Period for PID
- ➤ May 2012 Board reviews public comment on PID, tasks PDT to develop Draft Amendment 2 (narrows the focus for management tools)
- ➤Summer 2012 PDT develops Draft Amendment 2
- ➤ August 2012 Board reviews Draft Amendment 2 for public comment
- Fall 2012 Public Comment/hearing Period for Draft Amendment 2
- ➤ ASMFC 2012 Annual Meeting Board reviews public comment on Draft Amendment 2 and finalizes the document



Purpose

- ➤ New F reference points approved Nov 2011
 - ❖ Based on MSP, intended to provide increased protection for spawning adults
 - \clubsuit Threshold $F_{15\%MSP} = 1.32$
 - Arget $F_{30\%MSP}=0.62$
- ➤ Based on the terminal estimate $F_{2008} = 2.28$, overfishing is occurring and the Board must take steps to reduce fishing mortality to the new target
- The purpose of the PID is to scope a suite of potential tools to manage the fishery towards the F target















Overview

- Timeline to Achieve the Fishing Mortality Target
- ➤ Timely and Comprehensive Catch Reporting
- ➤ Recreational Fishery Management Tools
- Commercial Fishery Management Tools
- ➤ How would you like the Atlantic menhaden fisheries to look in the future?















1. Timeline to Achieve Target

- ➤ The Board must take steps to end overfishing immediately
 - Meet the threshold
- Reducing F to the target requires a longer time frame
- The Board is considering a 1 to 5 year time frame to achieve the target
- ➤ If reducing F occurs over a longer time period should the reductions in landings be equal across years?



2. Timely Catch Reporting

- Current catch reporting does not provide complete data, particularly in the bait fishery
- ➤ Better reporting would allow managers to monitor landings throughout the season
- ➤ It would also allow to more easily evaluate the effectiveness of particular management tools
- ➤ How should the landings reporting system be improved?















3. Recreational Measures

- > Important bait in many recreational fisheries
- ➤ Currently no recreational fishery management measures have been implemented
- To reduce F, there is a need to explore other management options that could be used to control the recreational fishery
- ➤ Harvest level scenarios to achieve the new threshold and target F rates will come from the 2012 stock assessment update
















Stock Assessment Update

- ➤ Feb 2012: Approval of Draft PID By Board
- ➤ Mar 2012: Public review and comment on PID
- ➤ Apr 2012: Compile Data for Stock Assessment Update
- ➤ May 2012: Board review of public comment; Board direction on Draft Amend 2
















Assessment Continued

- ➤ May 2012: Stock Assessment Modeling
- ➤ June 2012: Preparation of Draft Amendment 2
- ➤ June 2012: Assessment Workshop
- ➤ July 2012: Finalize Stock Assessment Update and Draft Amendment 2
- ➤ Aug 2012:Review and approval of Draft
 Amendment 2 and 2012 Stock Assessment
















3. Recreational Options

- ➤ Option 1: Status quo
 - ❖No current recreational measures in the FMP
- ➤ Option 2: Size limits
- ➤ Option 3: Bag limits
- ➤ Option 4: Seasons
- ➤ Option 5: Area Closures















4. Commercial Fishery

- ➤ Menhaden supports a reduction and bait fishery
- Commercial Harvest in 2010
 - ❖ Reduction Fishery ~ 80% of total landings
 - ❖ Bait fishery is ~ 20% of total landings
 - → Several fisheries rely on menhaden for bait
















4. Commercial Fishery

- ➤ Management changes proposed for both commercial bait and reduction fishery
- Harvest level scenarios to achieve the new threshold and target F rates will come from the 2012 stock assessment update
















Commercial Options

- ➤ Option 1: Status Quo
 - Chesapeake Bay Harvest Cap
- ➤ Option 2: Trip Limits
- ➤ Option 3: Gear Restrictions
- ➤ Option 4: Season Closures
- ➤ Option 5: Area Closures















Commercial Options

- > Option 6: Quotas
 - Need additional monitoring requirements
- ➤ Option 7: Effort Controls
- ➤ Option 8: Limited Entry
















Background

- >Status of Fishery Management
 - Amendment 1 and Addendum I-V
- >Status of the Stock
 - Overfishing is occurring, but not overfished
- Social and Economic Impacts







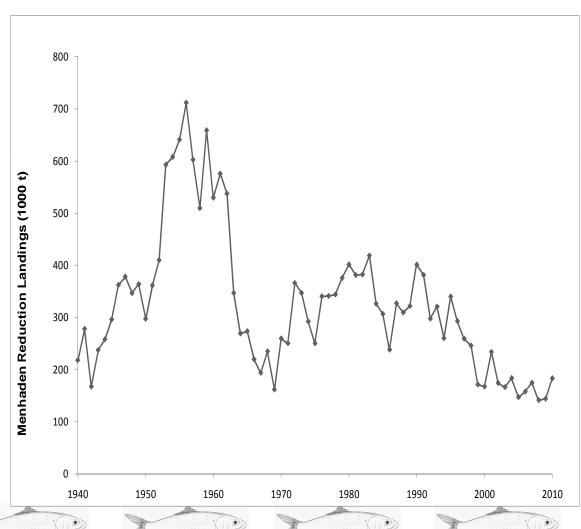








Reduction Fishery





Bait Fishery

